



# Model: HRJW 340 T6

Ratings Range - 60Hz Operation				
	1800 rp	m Diesel		
Standby	kW	303		
	kVA	378		
Prime	kW	273		
	kVA	341		
Sound Atter at 7r	nuation: n / 23 ft	79 dBA		



## Key features

HIPOWER rental generators are an efficient, reliable and versatile source of power designed to operate in the most extreme working conditions. An unique combination of innovative materials and design features combine for easy user operation and dependable power you can rely on.

- The Genset features a heavy-duty John Deere 4 cycle diesel engine certified by the Environmental Protection Agency (EPA) to conform to Tier 3 non-road emissions regulations, an AC high capability alternator regulated by a precise Automatic Voltage Regulator controlled and protected by our own auto-start CEM7 control panel available CANBUS communications including a powerful microprocessor and easy user programming. A heavy-duty constructed chassis supports the complete set. The generator is protected by a best-in-class sound attenuated enclosure designed for durability and extreme application.
- Engine generating set tested to ISO 8528-5.
- The Genset engine is certified by the Environmental Protection Agency (EPA) Tier 3 non-road emissions regulations.
- The brushless, single bearing, 4 poles, 12-wire generator end, with automatic voltage regulator has broad range reconnectability.
- The Genset is CSA certified.
- Global product support.
- Operations and maintenance manuals.
- 1 Year Standard Warranty. Extended warranties are also available.



# HRJW John Deere

## Standard features



#### Engine

- Industrial grade Tier 3 John Deere diesel Engine, 4 stroke, water cooled, provided with:
- Electric start 12V. (24V optional)
- Radiator with pusher fan.
- Standard water separator visible level fuel filter.
- Secondary water separator fuel filter.
- J1939 stop the engine with ECU John Deere.
- Electronic engine governor.
- HWT/LOP senders.
- Heavy duty 2-stage air filter with service indicator.
- Hot & rotating components (exhaust, fan,...) protections and radiator guards.
- Oil drain hand pump
- Spin type fuel and oil filters.

#### Alternator

- Self excited, self regulated alternator.
- Insulation class H, IP23 Protection.
- Automatic Voltage Regulator (AVR) (+/-1%).
- Vacuum impregnation.
- Permanent Magnet Generator (PMG).

#### Control Panel

- Digital microprocessor based control panel with remote start capability.
- CEM7 Auto-start control panel (2 wires).
- Engine protections: High coolant temperature (A), High coolant temperature by sensor (W), Low engine temperature by sensor (W), Low oil pressure(A), Low coolant level(A), Unexpected shutdown, Fuel level (W), Stop failure, Battery voltage failure (W), Battery charging alternator failure (W), Overspeed(A), Underspeed<sup>(A)</sup>, Start failure, Emergency stop.

#### Industrial Rental Towable Generator



## Model: HRJW 340 T6

- Alternator protections: Over frequency (A), Under frequency (A), Over voltage (A), Under Voltage (A), Short-circuit(A), Unbalanced voltage (A), Incorrect phase sequence (A), Reverse power (A), Overload (A).
- Genset readings: Voltage among phases, Voltage among phases and neutral, Amperage, Frequency, Apparent power(kVA), Active power (kW), Reactive power (kVAr), Power factor.
- Engine readings: Fuel level(%), Battery voltage, R.P.M, Battery charge alternator voltage, Coolant temperature (1), Oil pressure(1).
- Digital Metering: Total hour counter, Partial hour counter, kW meter, Starts valid and Starts failure counters, Maintenance.
- Communications (serial): CANBUS J1939 converter.
- Communications (optional): RS232, RS485, Modbus, CCLAN, Software for PC, Analog modem, GSM/GPRS modem, Remote screen, Tele-signal.
- Other features: Alarms history, External start, Start inhibition, Start under EJP normative, Pre-heating engine control, Genset contactor activation, Fuel transfer control, Engine temperature control, Manual Override, Programmable alarms, Genset start function in test mode, Programmable outputs, Magnetic Pick-up control.
- Multilingual capability
- Remote Communications to our RAM7 Remote Annunciator Module (optional).
- NFPA110 Level Compatible.
- On/Off Switch.
- Emergency Stop Button.

NOTES \* All the protections are programmable to carry out "Warning Alarm without engine stop" or "Alarm with Engine Stop (with or without cooling cycle)".
 \* (A) Alarm with Engine Stop.
 \* (M) Warning Alarm without Engine Stop.
 \* (1) Sensor installation necessary



## Standard features



#### **Power Panel**

- 3P Main Line Circuit Breaker for overload protection (UL listed)/ CSA 22.2).
- Main bus / Hardwire connection panel with safety protection. (open thermal magnetic protection and alarm).
- Battery disconnect switch.
- Fuel cut-off solenoid and safety switches.

#### **Control Panel BOX**

• Voltage selector switch. Lockable, with 2 positions (3phase 277/480V - 3phase 120/208V).

#### **Electric Equipment**

- Battery charging alternator.
- Gel type, heavy-duty Starting battery(s) installed and connected to the engine include cables and rack.
- Ground connection prepared for ground spike (not supplied).

#### Chassis

- Heavy duty skid base with forklift pockets.
- Extended run time high capacity fuel tank.
- 110% spill containment for engine oil, coolant and fuel spills.
- Easy access for chassis cleaning and fast draining of fuel tank.
- Oversized chassis with forklift pockets for easy transport.
- Vibration isolators between chassis and generator.
- Internal fuel tank filling.
- Chassis ready for mobile kit installation. (see mobile kits options).

#### Industrial Rental Towable Generator



#### Model: HRJW 340 T6

#### Enclosure

- Heavy duty sound attenuated canopy made with high quality 11 gauge steel.
- Powder coat paint which exceeds 1,000 hour salt spray test.
- Stainless steel hardware and fasteners.
- Ultra silent all weather enclosures with Rock-Wool insulation and curved edges with minimum outside fasteners.
- Reinforced Single eye lifting point.
- Emergency stops (double protection for emergency stop; inside on control panel + external on canopy).
- Door with window to view control panel.
- Easy access to radiator fill through roof on enclosure.

#### Exhaust

• Steel residential silencer of -35dBA attenuation, with rain cap.



# **Optional features**



## Engine (optional)

- Water Jacket Heater
- Low coolant level sensor.
- Secondary water separator fuel filter -RACOR type (Decanting filter with water detection kit, alarm signal and sensor contact).
- Heavy duty, three stage air filter with service indicator.

## Alternator (optional)

• Anti-condensation heater.

## Electric Equipment (optional)

- Battery isolator.
- Automatic battery chargers.

#### Power Panel (optional)

- MPS Multiple Parallel System.
- Multiple genset paralleling in two different voltages. (120/208V 3Ph or 277/480V 3Ph) achieved through the voltage selector switch.

## **Control Panel BOX (optional)**

• Camlocks.

## **Electronics** (optional)

- Remote Annunciator Module RAM7 to meet NFPA 110 installation.
- Digital timer.
- CANBUS LAN, converter.
- CANBUS USB, converter.
- Communication modules for tele-control.
- Transfer switch and MPS paralleling control panel.

#### Industrial Rental Towable Generator



## Model: HRJW 340 T6

• Multiple remote annunciation options (CAN/USB, GSM, RS232, RS485, remote screen, tele-signal..).

#### Chassis (optional)

- Oil field type skid.
- Leakage detector sensor.

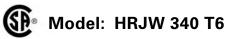
## Fuel System (optional)

- Three way fuel valve with quick disconnect fittings.
- Automatic fuel transfer pump.

## Trailers (optional)

• Road towing trailers to DOT standards.





GE	NSET RATING										
GENSET Model	ENGINE Model	ALTERNATOR Model	VOLTAGE L-L	Ph Hz	150°C RISE STANDBY RATING		125°C RISE PRIME RATING				
woder						kW	kVA	Amps L-L	kW	kVA	Amps L-L
HRJW 340 T6	6135HF485 - 345	HCI 444 D	208	3	60	292	365	1013	271	339	940
			240	3	60	303	379	911	273	341	821
			480	3	60	303	379	456	273	341	410

ENGINE SPECIFICATIONS					
Manufacturer		JOHN DEERE	E		
Engine model		6135HF485 -	345		
EPA Certification for:	Stage	Tier 3			
Rated	RPM	1800			
Nominal Power (PRIME)	kW - HP	311	416		
Nominal Power (STANDBY)	kW - HP	345	463		
Engine type		Diesel 4 strok	e		
Inyection type		HPCR			
Aspiration type		TURBOCHAF	GED		
Cylinder arrangement		6 - L			
Bore and stroke	(mm) - In	(132 x 165)	5,20 x 6,50		
Displacement	L - in3	13.5	824		
Cooling system		Liquid (Cool-G	ard)		
Governor Type		electronic			
Make		с			
Standard		с			
Starting voltage	Vcc	12*			
Air cleaner type		Medium duty	w/double cartridge		
Compression ratio		16.0 : 1			

#### AMPERAGE

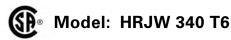
3 Phase 208V	940 Amps
3 Phase 240V	821 Amps
3 Phase 480V	410 Amps
Main Line Circuit Breaker Rating	1200 Amps

#### ALTERNATOR SPECIFICATIONS

Manufacturer	Stamford
Model (480V)	HCI 444 D
Alternator Type	4 poles, rotating field
Excitation system	
Exciter Type	PMG
Leads: quantity, type	12, reconnectable
Stator Pitch	2/3
Insulation system	
Material	Class H
Temperature rise	150°C Standby
	125°C Prime
Bearing: quantity, type	Single bearing sealed
Coupling	Flexible disc
Amortisseur windings	Full
Automatic Voltage regulator	
PMG regulator or EBS	MX341, Opt MX321
Voltage regulation, no load to full load	
PMG regulator	+/-1%, +/- 0.5%
Load acceptance	100% of rated standby current
Unbalanced load capability	20% of standby rating
Subtransient Reactance	
480V	12%
TIF	<50
Line Harmonics	5% Maximum
Peak motor starting kVA:	30% dip
480V	PMG excited MX series- 945kVA







ELECTRICAL SY	12V	
Battery charging alternator:		
Ground (negative/positive)		Negative
Volts (DC)	V	12
Ampere rating	Amp	90
Starter motor rated voltage (DC)	V	12
Starter motor rated	kW	2.03
Starter motor rated	HP	2.76
Battery recommendations		
Quantity & Min. Amps rating	Amp	200
Min. Cold Cranking Amps	Amp	1900
Battery Voltage (DC)	V	12

EXHAUST SYSTEM		PRIME	STANDBY	
Exhaust manifold type		Dry	Dry	
Exhaust outlet diameter				
Sound Attenuated version	mm - In	160 - 6.304		
Max. Exhaust temp. at full load	°C	395	402	
	°F	743	756	
Exhaust Gas Flow	kg/h - Lb/h	1411.2 - 3111.16 -	1486.8 - 3277.82	
	(m3/min) - ft3/min	(56) - 1978 -	(59.0) - 2084	
Evacuated by the exhaust heat	kcal/kWh - kcal/kWh	0.00 -	604.28	
Maximum allowed back pressure	(mm/H2O) - inH2O	1016 -	- 40	
	(kPa) - inH2O	10.0 -	40	

#### FUEL SYSTEM

Recommended fuel		#2 Diesel
Fuel supply line. min. ID	mm - in	13 - 0.5
Fuel return line. min. ID	mm - in	10 - 0.38
Fuel pump Type		Engine Driven
Max. Lift fuel pump	m - ft	3 - 1
Max. Flow to pump	(l/h) - gal/h	179.8 - 47.5
Fuel filter		
Secondary filter		2µm
Secondary Water Separator		Included
Primary filter		10µm
Primary Water Separator		Included

COOLING SYS	STEM	
Engine cooling air flow	m3/s - ft3/s	13.7 - 483.6
Generator cooling air flow	m3/min - ft3/min	59.4 - 2,097.7
Total cooling air flow (engine + g	generator + combustion)	
Sound Attenuated version	m3/min - ft3/min	1,817.0 - 64,166.7
Total cooling capacity	l - gal	2,361.0 - 83,377.9
Antifreeze recommended	I - gal	65.0 - 17.2

#### LUBRICATION SYSTEM

Oil Filter: quantity. type		1 x Cartridge
Oil pan capacity	I - gal	50 - 13.2
Oil pan capacity with filter	I - gal	40 - 10.6
Oil cooler		Water Cooled
Recommended Oil		15W-40 or API CI-4 PLUS o CI-4
Specific oil consumption full load	% fuel	<0,1%
Oil Press	(psi) <sup>-</sup> kPA	42 - 287.0

#### VENTILATION REQUIREMENTS

Air requirement for combustion at 100% load/rated speed	m3/h - ft3/h	1620 - 57180
Cooling airflow	m3/h - ft3/h	
Heat rejected to ambient:		
From engine	kW - btu/min	179 - 10189
From alternator	kW - btu/min	4.4 - 250.40



Fuel supply line. min. ID	mm - in	13 -	0.5	Total cod
Fuel return line. min. ID	mm - in	10 ·	0.38	Soun
Fuel pump Type		Engine	Driven	Total coo
Max. Lift fuel pump	m - ft	3 -	• 1	Antifreez
Max. Flow to pump	(l/h) - gal/h	179.8 ·	47.5	
Fuel filter				
Secondary filter		2µ	ım	Oil Filter
Secondary Water Separator		Inclu	lded	Oil pan c
Primary filter		10µm		Oil pan c
Primary Water Separator		Inclu	ıded	Oil coole
				Recomm
FUEL CONSUMPTION		PRIME	STANDBY	Specific

			UTANDDI	
	l/h	gal/h	l/h	gal/h
l/h - gal/h	74.9	19.8	83.5	22.0
l/h - gal/h	56.9	15.0	62.9	16.6
l/h - gal/h	41.2	10.9	44.7	11.8
l/h - gal/h	25.9	6.8	27.1	7.1
	l/h - gal/h l/h - gal/h	l/h - gal/h 74.9 l/h - gal/h 56.9 l/h - gal/h 41.2	I/h         gal/h           I/h - gal/h         19.8           I/h - gal/h         56.9           I/h - gal/h         41.2           I/h - gal/h         25.9           I/h - gal/h         25.9	I/h         gal/h         I/h           I/h - gal/h         74.9         19.8         83.5           I/h - gal/h         56.9         15.0         62.9           I/h - gal/h         41.2         10.9         44.7



# HRJW John Deere



# Model: HRJW 340 T6

## **Control & Power Panel**

- 1. CM Control Panel.
- ✓ CEM7 Auto-start control panel.
- ✓ On/Off Switch..
- ✓ Emergency Stop.

#### 2. CP Power Panel.

- ✓ Main Line Circuit Breaker for overload protection (UL listed / CSA22.2).
- ✓ Main bus /hardwire connection panel with safety protection.
- $\checkmark$  Fuel cut-off solenoid and safety switches



Pictures may include optional equipment and/or accessories.

# **Control Panel BOX**

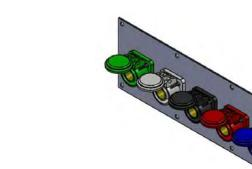
Optional features Control Panel BOX

1. Camlocks

- 1. Auxiliary socket box IP67 with:
- ✓ Individual breaker protection for sockets
- ✓ 2 GFCI duplex 20A 125VGFI for 110v duplex
- ✓ and 3 TWIST-LOCK 50A 2P+N + G



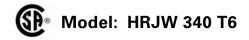
Pictures may include optional equipment and/or accessories.



Pictures may include optional equipment and/or accessories.

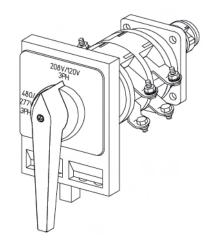






## Voltage Selector Switch

- Voltage selector switch 2 positions padlockable (12h / 09h).
- ✓ High (Series) Wye 480/277V 3Ph Y.
- ✓ Low (Parallel) Wye 208/120V 3Ph YY.
- 2. 9 contact stages, 18 contacts.
- 3. Switching angle 90°.



AC Generator Startor Widing connectd for 3Phase Low Wye:208/120 VAC 60Hz

480

277

208

120

L1

Ν

1 (U1)

2 (U2)

8 (V6)

6 (V2)

- L - N

7 (V5) 5(V1)

L2

3 (U5)

4 (U6)

12 (W6)

N 10

(W2)

11 (W5)

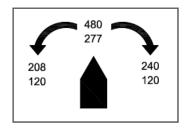
L3

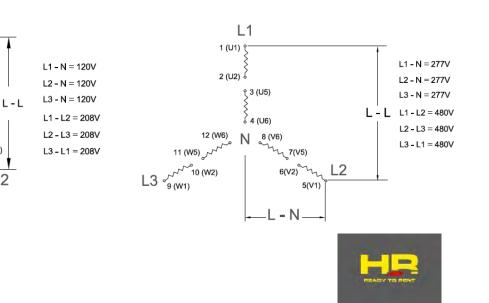
9 (W1)

240

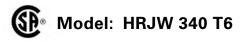
120

AC Generator Startor Widing connectd for 3Phase Low Wye:480/277 VAC 60Hz









# CEM7 Auto-start control panel

- 1. Voltage between each Phase & Neutral.
- 2. Voltage between Phases.
- 3. Current (Amps) on each Phase.
- 4. Frequency.
- 5. Active, Apparent & Reactive Power.
- 6. Power Factor.
- 7. Instant Power (kWH) and Accumulative power (day, month & year).
- 8. Fuel reserve.
- 9. Oil pressure, coolant temperature.
- 10. Battery voltage.
- 11. Battery charging alternator voltage.
- 12. Engine Speed.
- 13. Hours running (total & partial).

## **Engine Alarms**

- 1. High coolant temperature (A).
- 2. Low oil pressure (A).
- 3. Low coolant level (A).
- 4. Unexpected shutdown.
- 5. Low fuel level (W).
- 6. Stop failure.
- 7. Battery voltage failure (W).
- 8. Battery charging alternator failure (W).
- 9. Overspeed (A).
- 10. Under-speed (A).
- 11. Start failure.
- 12. Emergency stop.



#### NOTES :

NOTES:
\* All the protections are programmable to carry out "Warning Alarm without engine stop" or "Alarm with Engine Stop (with or without cooling cycle)".
\* (A) Alarm with Engine Stop.
\* (W) Warning Alarm without Engine Stop.
\* (1) Sensor installation necessary.

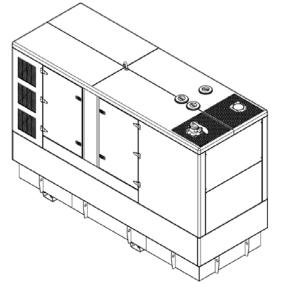
#### Generators Alarms

- 1. Over-load (A).
- 2. Unbalanced voltage (A).
- 3. Over voltage (A).
- 4. Under voltage (A).
- 5. Over frequency (A).
- 6. Under frequency (A).
- 7. Short-circuit (A).
- Reverse Power (A). 8.
- 9. Incorrect phase sequence (A).





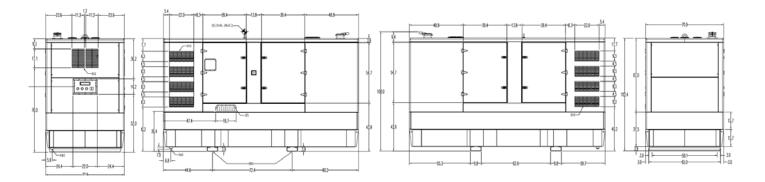
Se Model: HRJW 340 T6



Enclosure model	e model H1					
	(Length x Width x Height)					
Overall size (L x W x H)	in mm		177.2 x 70.9 x 107.9			
			4500 x 1800 x 2740			
Dry weight (with std. accessories)	Lb	Kg	12650		5735	
				Т		
Trailer size (L x W x H)	ler size (L x W x H) <sup>in</sup>			-		
	mm			-		
Trailer weight	Lb	Kg	-		-	
Fuel Tank Capacity	Gal	L	554.4		2100	
Run Time (Hr)	100	)%	75%	50%	25%	
	2	8	36.9	51	81.2	

NOTE: The drawings are only representative of the overall dimensions.

For full detailed drawings please consult your local distributor or contact Himoinsa Power Systems www.hipowersystems.com



HIPOWER reserves the right to modify any characteristic without prior notice. The illustrations may include optional equipment and/or accessories. Not contractual images. The technical indications described correspond to the information available at the moment of printing or editing.

Distributor:

